

Financial Health and Growth Potential of Businesses in Swindon and Wiltshire July 2023



Swindon Data

Financial Health (Red Flag Alert)



	4.5.23	30.6.23
Silver	4125	1680
Bronze	3770	3451
Amber	2562	
One Red Flag	1501	889
Gold	1364	839
Not Trading	1172	1194
Strike Off	1104	1117
Insolvent	1177	269
Two Red Flags		79
Three Red Flags		23

Red Flag Data

Financial health of businesses in Swindon



		4.5.23	30.6.2
Popular Industries	Professional, Scientific, and Technical activities Wholesale and retail trade, repair of	1897	1880
	motor vehicles and motorcycles	2049	2009
Businesses	Construction	1802	1761
continuing to trade in Swindon	Administrative and support service activities Information and communication	1347 1278	1319 1249
	Real estate activities		-
4 May: 15,701	Other service activities	885 994	874 978
4 Way. 15,701	Manufacturing	826	814
30 June:15 <i>,</i> 506	Accommodation and food service activities Human health and social work	873	864
	activities	1051	1058
	Arts, entertainment, and recreation	452	448

30.6.23		4.5.23	30.6.23
1880	Transportation and storage	869	840
2009	Education	465	460
1761	Agriculture forestry, and fishing	116	115
1319	Financial and Insurance activities	362	361
1249 874	Activities of households as employers: undifferentiated goods and services	275	290
978	Water supply; Sewerage, Waste management, and remediation activities	80	77
814 864	Public administration and defence; complusory social security Electricity, gas, steam and air conditioning	43	44
1058	supply	5 57	55
448	Mining and quarrying	10	10



Wiltshire Data

Financial Health (Red Flag Alert) Growth Potential



Red Flag Data

Financial health of businesses in Wiltshire

	4.5.23	30.6.23
Silver	16674	6628
Bronze	13786	12348
Amber	7447	
One Red Flag	5685	3137
Gold	5203	3089
Not Trading	4801	4851
Strike Off	2752	2738
Insolvent	1177	1154
Two Red Flags	0	260
Three Red Flags	0	74



		4.5.23	30.6.23
	Professional, Scientific, and Technical activities	7680	7585
	Wholesale and retail trade, repair of motor vehicles and motorcycles	7441	7345
	Construction	6095	5998
Popular Industries	Administrative and support service activities	4838	4750
	Information and communication	4190	4126
Businesses	Real estate activities	3623	3598
	Other service activities	3588	3557
continuing to trade	Manufacturing	3512	3466
in Wiltshire	Accommodation and food service activities	3150	3074
	Human health and social work activities	2939	2920
4 May: 57,929	Arts, entertainment, and recreation	1991	1981
4 May. 37,929	Transportation and storage	1901	1794
	Education	1853	1838
30 June: 57,124	Agriculture forestry, and fishing	1542	1526
	Financial and Insurance activities	1450	1440
	Activities of households as employers: undifferentiated goods and services	1448	1444
	Water supply; Sewerage, Waste management, and remediation activities	270	266
	Public administration and defence; complusory social security	175	177
	Electricity, gas, steam and air conditioning supply	174	171
	Mining and quarrying	62	60
	Activities of extraterritorial organisations and bodies	7	8



Example data Salisbury Financial Health and Growth Potential by Sector



Financial Health Growth Potential

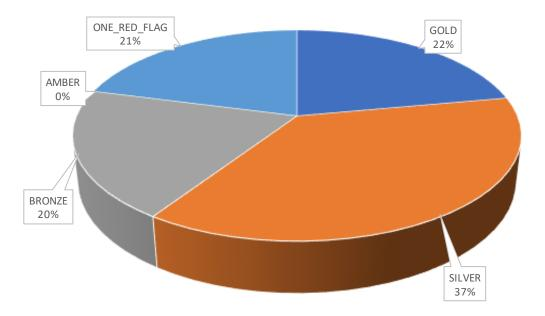
		Very Unlikely	Unlikely	Likely	Very Likely
Amber	51	16	25	3	7
Bronze	172	60	51	24	37
Silver	284	104	78	22	80
Gold	99	46	20	13	20
One Red Flag	131	71	32	14	14
Two Red Flags	0	0	0	0	0
Three Red Flags	0	0	0	0	0



Financial Health

Growth Potential

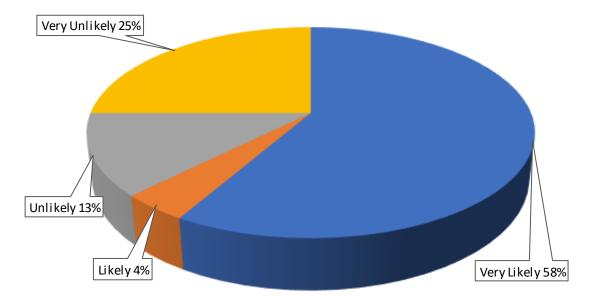
MANUFACTURING



GOLD SILVER BRONZE AMBER ONE_RED_FLAG

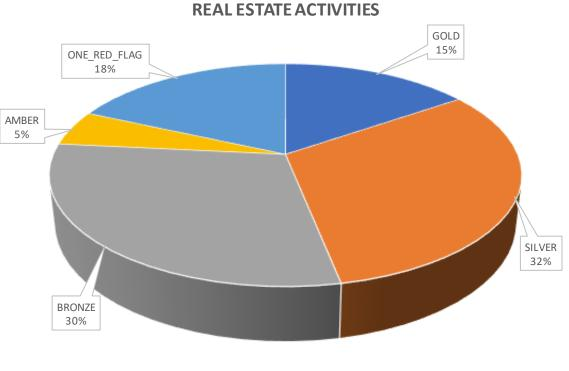


MANUFACTURING

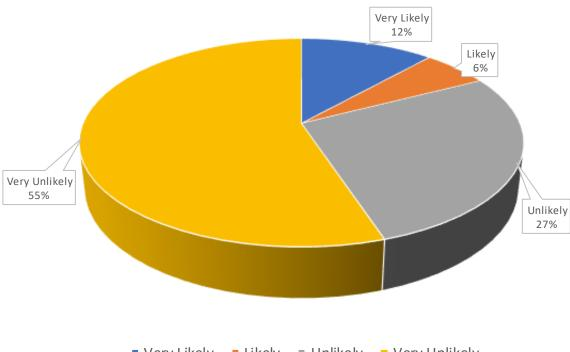


Financial Health



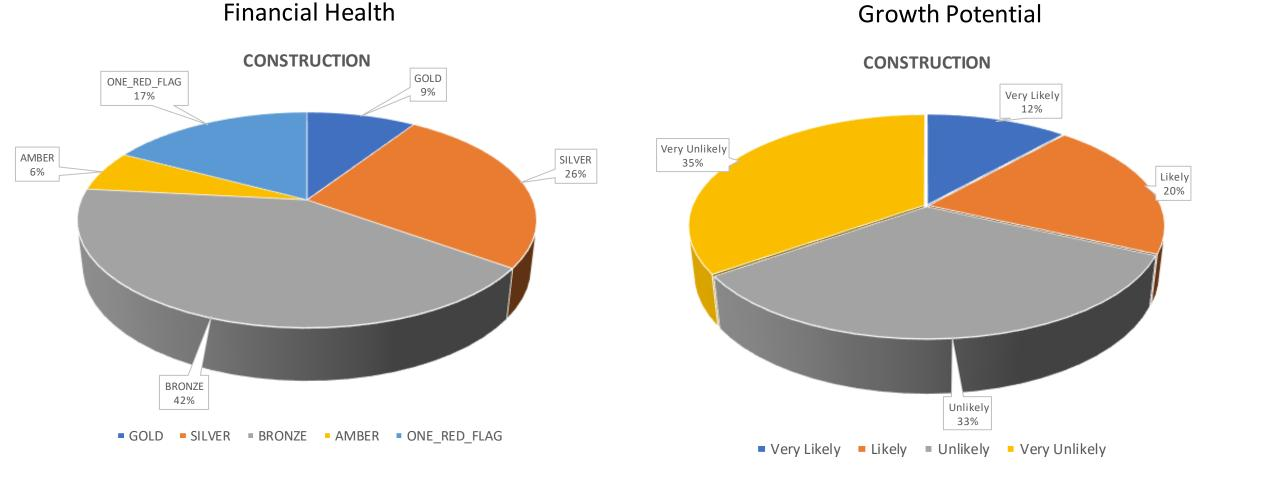


GOLD SILVER BRONZE AMBER ONE_RED_FLAG



Very Likely Likely Unlikely Very Unlikely





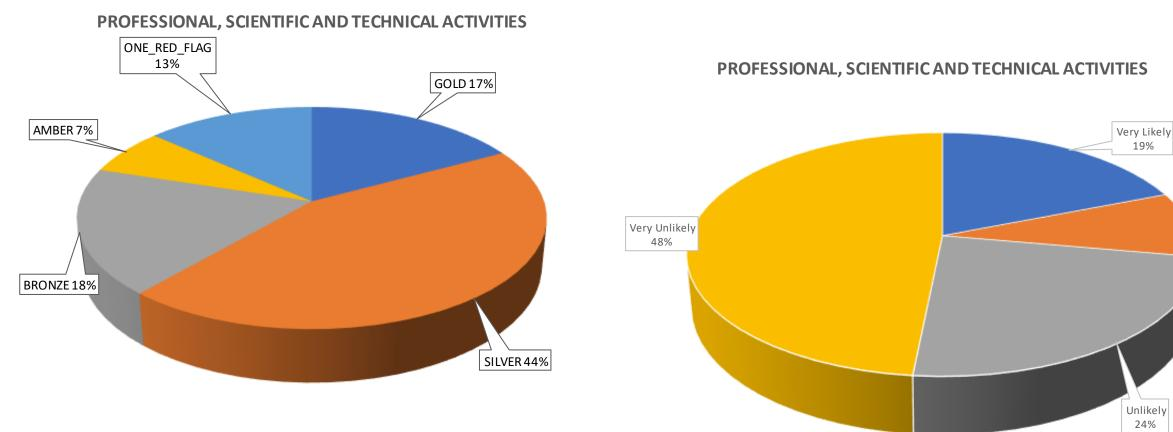


Financial Health



Likely

9%



■ GOLD ■ SILVER ■ BRONZE ■ AMBER ■ ONE_RED_FLAG



Very Likely Likely Unlikely Very Unlikely